# Fond du Lac County, WI

**ECWRPC** 



400 Ahnaip Street Suite 100 Menasha, Wisconsin 54952

### Contents

Report Parameters
Economy Overview
Jnemployment by Demographics
Historic & Projected Trends
Population Characteristics
nbound and Outbound Migration
ndustry Characteristics
Business Characteristics
Workforce Characteristics 2
Educational Pipeline
n-Demand Skills



# **Report Parameters**

### 1 County

55039

Fond du Lac County, WI

#### Class of Worker

QCEW Employees, Non-QCEW Employees, and Self-Employed

The information in this report pertains to the chosen geographical area.



### **Economy Overview**

104,413

Population (2023)

Population grew by 1,636 over the last 5 years and is projected to grow by 1,965 over the next 5 years. 51,431

**Total Regional Employment** 

Jobs decreased by 1,418 over the last 5 years but are projected to grow by 264 over the next 5 years.

\$66.4K

Median Household Income (2021)

Median household income is **\$2.6K below** the national median household income of \$69.0K.

#### **Takeaways**

- As of 2023 the region's population increased by 1.6% since 2018, growing by 1,636. Population is expected to increase by 1.9% between 2023 and 2028, adding 1,965.
- From 2018 to 2023, jobs declined by 2.7% in Fond du Lac County, WI from 52,849 to 51,431. This change fell short of the national growth rate of 3.6% by 6.3%. As the number of jobs declined, the labor force participation rate decreased from 70.3% to 68.3% between 2018 and 2023.
- Concerning educational attainment, **15.5% of Fond du Lac County, WI residents possess a Bachelor's Degree** (5.6% below the national average), and **13.5% hold an Associate's Degree** (4.6% above the national average).
- The top three industries in 2023 are Engine, Turbine, and Power Transmission Equipment Manufacturing, Restaurants and Other Eating Places, and Education and Hospitals (Local Government).

	Population (2023)	Labor Force (Sep 2023)	Jobs (2023)	Cost of Living	GRP	Imports	Exports
Region	104,413	57,249	51,431	99.9	\$6.31B	\$8.58B	\$8.39B
State	5,921,135	3,145,490	3,225,196	100.2	\$392.08B	\$359.22B	\$389.09B

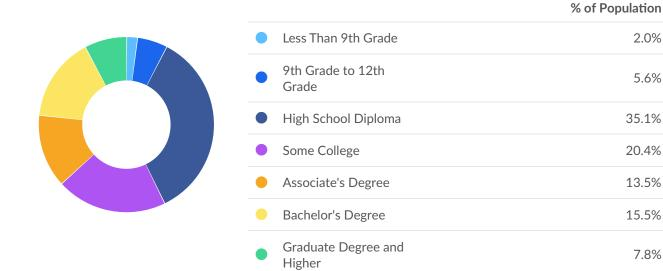


### Sep 2023 Labor Force Breakdown



#### **Educational Attainment**

Concerning educational attainment, 15.5% of Fond du Lac County, WI residents possess a Bachelor's Degree (5.6% below the national average), and 13.5% hold an Associate's Degree (4.6% above the national average).



Population

1,464

4,116

25.906

15,055

9,954

11,455

5,765

2.0%

5.6%

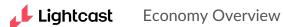
35.1%

20.4%

13.5%

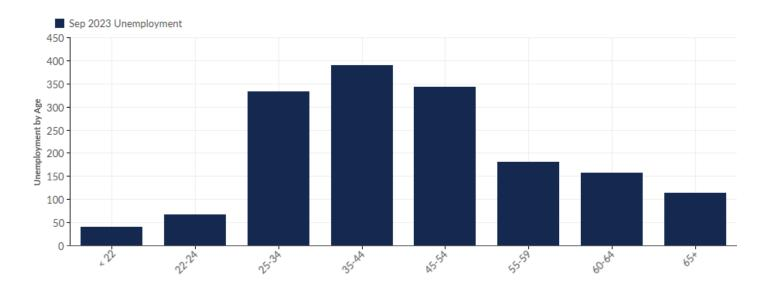
15.5%

7.8%



# Unemployment by Demographics

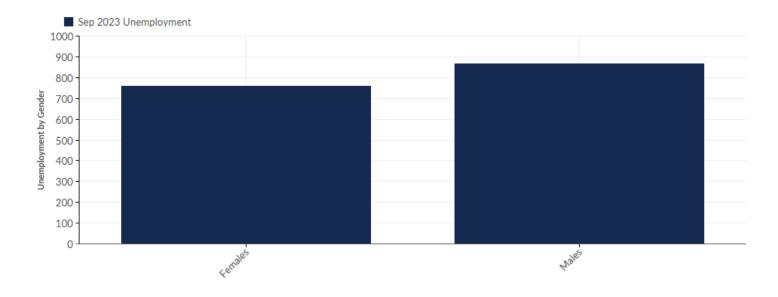
### Unemployment by Age



Age	Une	mployment (Sep 2023)	% of Unemployed
< 22		40	2.46%
22-24		67	4.12%
25-34		332	20.42%
35-44		390	23.99%
45-54		343	21.09%
55-59		181	11.13%
60-64		158	9.72%
65+		114	7.01%
	Total	1,626	100.00%



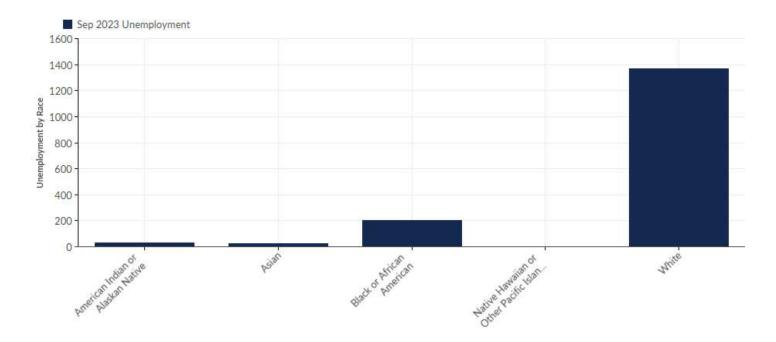
### **Unemployment by Gender**



Gender	Unemployment (Sep 2023)	% of Unemployed
Females	759	46.68%
Males	867	53.32%
	Total 1,626	100.00%

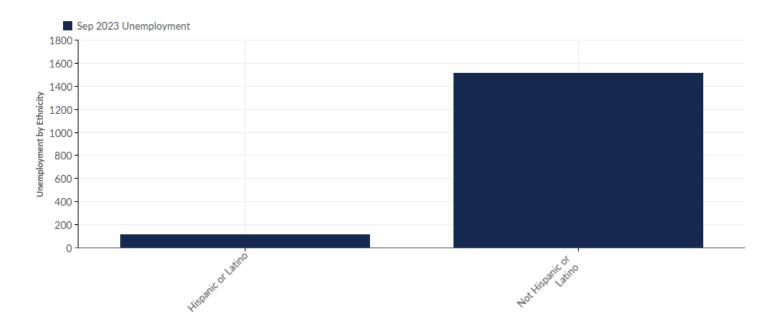


### **Unemployment by Race**



Race	U	nemployment (Sep 2023)	% of Unemployed
American Indian or Alaskan Native		28	1.72%
Asian		27	1.66%
Black or African American		200	12.30%
Native Hawaiian or Other Pacific Islander		2	0.12%
White		1,369	84.19%
	Total	1,626	100.00%

### **Unemployment by Ethnicity**



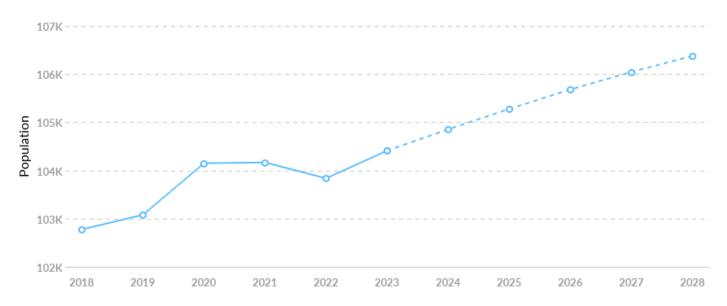
Ethnicity	Uı	nemployment (Sep 2023)	% of Unemployed
Hispanic or Latino		111	6.83%
Not Hispanic or Latino		1,515	93.17%
	Total	1,626	100.00%



# Historic & Projected Trends

### **Population Trends**

As of 2023 the region's population increased by 1.6% since 2018, growing by 1,636. Population is expected to increase by 1.9% between 2023 and 2028, adding 1,965.

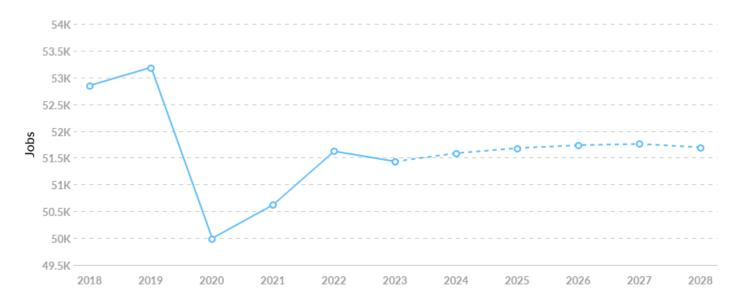


Timeframe	Population
2018	102,777
2019	103,079
2020	104,150
2021	104,166
2022	103,836
2023	104,413
2024	104,854
2025	105,278
2026	105,681
2027	106,044
2028	106,378



### **Job Trends**

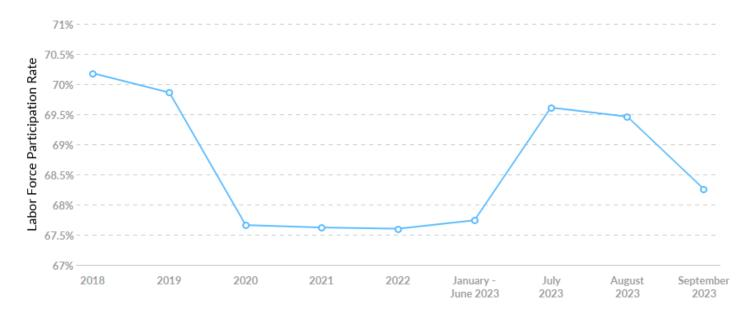
From 2018 to 2023, jobs declined by 2.7% in Fond du Lac County, WI from 52,849 to 51,431. This change fell short of the national growth rate of 3.6% by 6.3%.



Timeframe	Jobs
2018	52,849
2019	53,186
2020	49,994
2021	50,621
2022	51,621
2023	51,431
2024	51,585
2025	51,680
2026	51,734
2027	51,758
2028	51,695



### **Labor Force Participation Rate Trends**

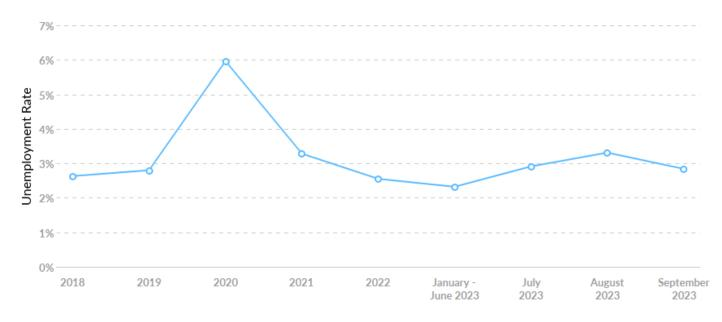


Timeframe	Labor Force Participation Rate
2018	70.18%
2019	69.86%
2020	67.66%
2021	67.62%
2022	67.60%
January - June 2023	67.74%
July 2023	69.61%
August 2023	69.46%
September 2023	68.26%



### **Unemployment Rate Trends**

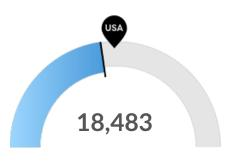
Fond du Lac County, WI had a September 2023 unemployment rate of 2.84%, increasing from 2.63% 5 years before.



Timeframe	Unemployment Rate
2018	2.63%
2019	2.80%
2020	5.96%
2021	3.28%
2022	2.55%
January - June 2023	2.32%
July 2023	2.91%
August 2023	3.31%
September 2023	2.84%

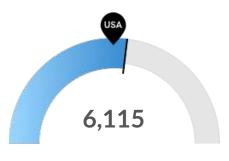


### **Population Characteristics**



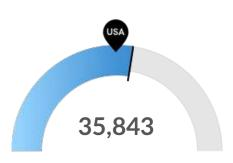
#### Millennials

Fond du Lac County, WI has 18,483 millennials (ages 25-39). The national average for an area this size is 21,114.



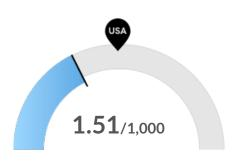
#### **Veterans**

Fond du Lac County, WI has 6,115 veterans. The national average for an area this size is 5,469.



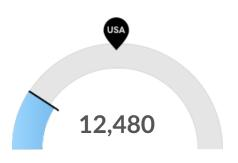
#### **Retiring Soon**

Retirement risk is high in Fond du Lac County, WI. The national average for an area this size is 31,118 people 55 or older, while there are 35,843 here.



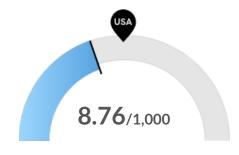
#### **Violent Crime**

Fond du Lac County, WI has 1.51 violent crimes per 1,000 people. The national rate is 2.41 per 1,000 people.



#### **Racial Diversity**

Racial diversity is low in Fond du Lac County, WI. The national average for an area this size is 42,702 racially diverse people, while there are 12,480 here.



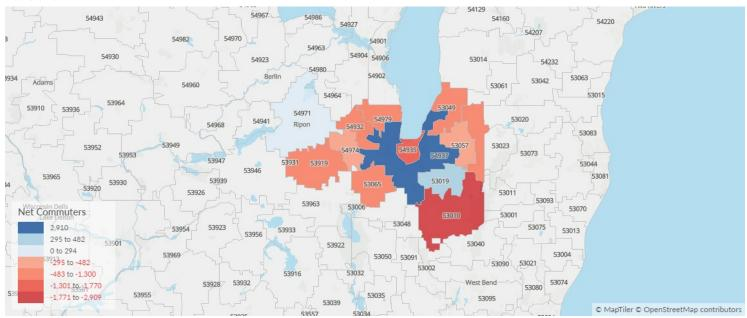
#### **Property Crime**

Fond du Lac County, WI has 8.76 property crimes per 1,000 people. The national rate is 12.12 per 1,000 people.



### Place of Work vs Place of Residence

Understanding where talent in Fond du Lac County, WI currently works compared to where talent lives can help you optimize site decisions.

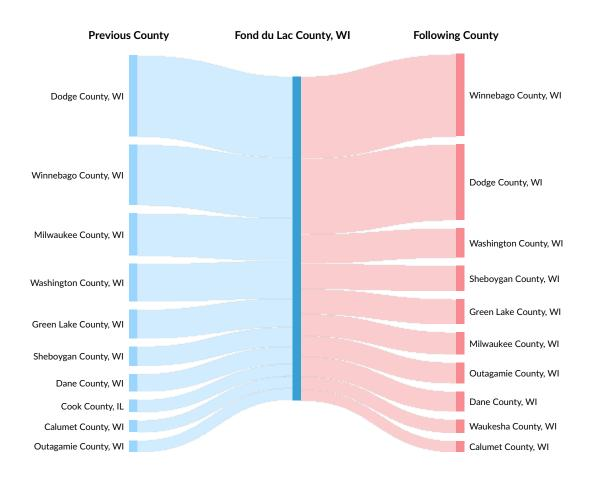


Where lalent Works			Where lalent Lives			
ZIP	Name	2023 Employment	ZIP	Name	2023 Workers	
54935	Fond Du Lac, WI (in Fon	20,766	54935	Fond Du Lac, WI (in Fon	22,068	
54937	Fond Du Lac, WI (in Fon	14,356	54937	Fond Du Lac, WI (in Fon	11,446	
54971	Ripon, WI (in Fond du L	6,036	54971	Ripon, WI (in Fond du L	6,012	
53010	Campbellsport, WI (in F	2,521	53010	Campbellsport, WI (in F	4,292	
53019	Eden, WI (in Fond du La	1,586	53919	Brandon, WI (in Fond d	1,576	

# Inbound and Outbound Migration

The table below analyzes past and current residents of Fond du Lac County, WI. The left column shows residents of other counties migrating to Fond du Lac County, WI. The right column shows residents migrating from Fond du Lac County, WI to other counties.

As of 2021, 533 people have migrated from Dodge County, WI to Fond du Lac County, WI. In the same year, 539 people left Fond du Lac County, WI migrating to Winnebago County, WI. The total Net Migration for Fond du Lac County, WI in 2021 was 242.



Top Previous Counties	Migrations
Dodge County, WI	533
Winnebago County, WI	396
Milwaukee County, WI	278
Washington County, WI	246
Green Lake County, WI	188

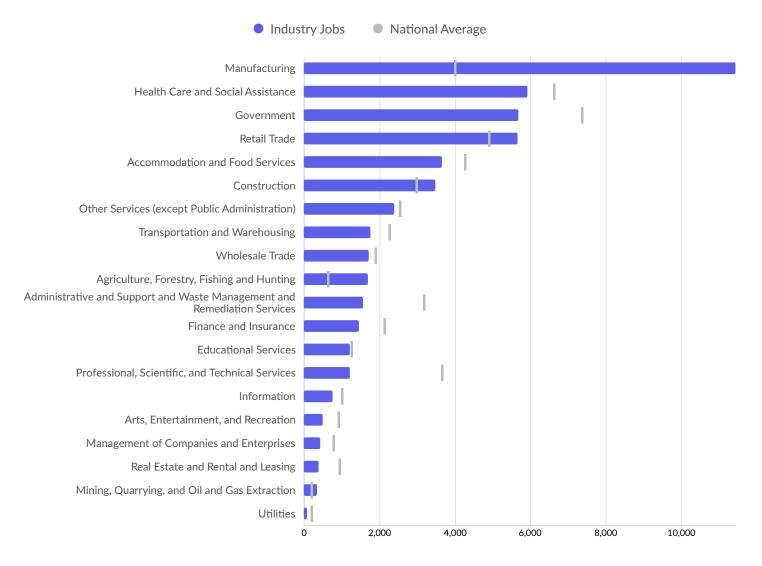
Top Previous Counties	Migrations
Sheboygan County, WI	127
Dane County, WI	115
Cook County, IL	81
Calumet County, WI	78
Outagamie County, WI	75
Waukesha County, WI	71
Brown County, WI	68
Manitowoc County, WI	60
Ozaukee County, WI	50
Stearns County, MN	38
Top Following Counties	Migrations
Winnebago County, WI	539
Dodge County, WI	496
Washington County, WI	191
Sheboygan County, WI	166
Green Lake County, WI	163
Milwaukee County, WI	144
Outagamie County, WI	136
Dane County, WI	130
Waukesha County, WI	87
Calumet County, WI	72
Brown County, WI	63
Waushara County, WI	59
Manitowoc County, WI	51
Cook County, IL	50

Top Following Counties	Migrations
Eau Claire County, WI	38

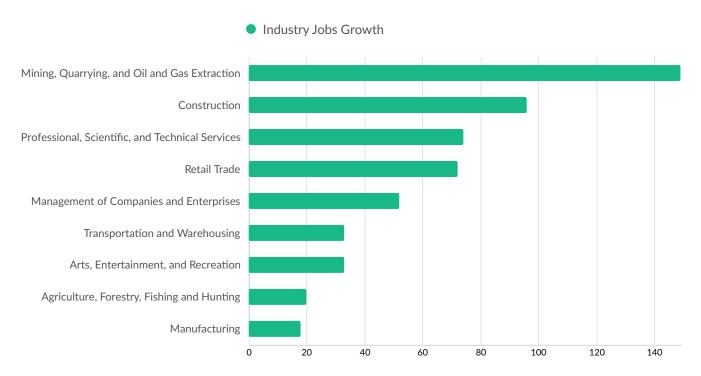


# **Industry Characteristics**

### **Largest Industries**



### **Top Growing Industries**

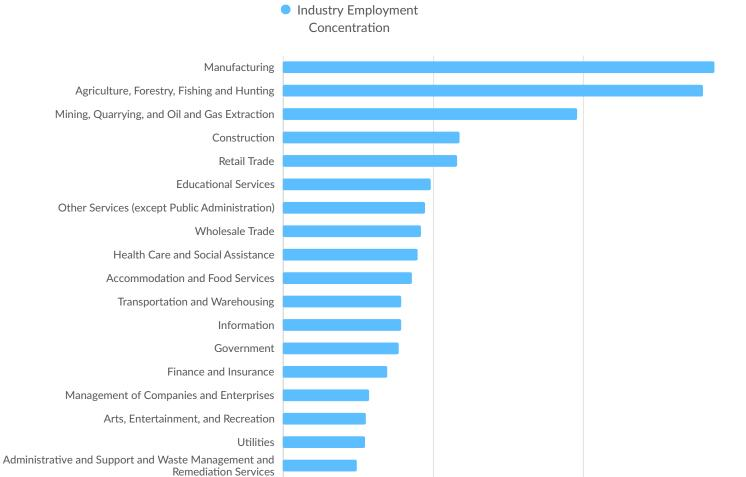


### **Top Industry Employment Concentration**

Real Estate and Rental and Leasing

0.00

Professional, Scientific, and Technical Services

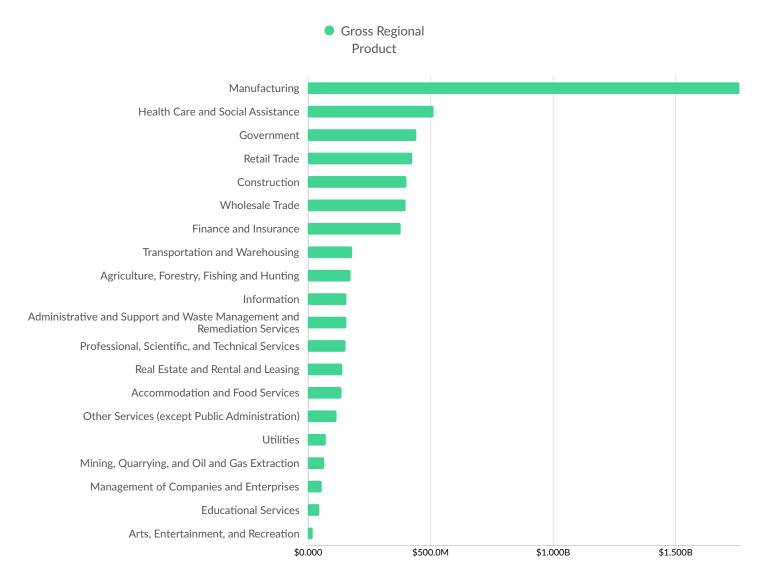


1.00

2.00

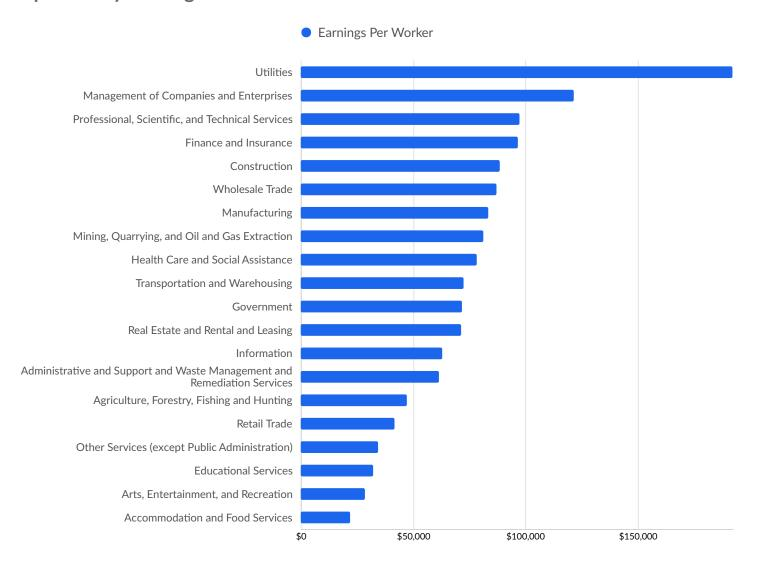


### **Top Industry GRP**





### **Top Industry Earnings**





### **Business Characteristics**

### 7,546 Companies Employ Your Workers

Online profiles for your workers mention 7,546 companies as employers, with the top 10 appearing below. In the last 12 months, 603 companies in Fond du Lac County, WI posted job postings, with the top 10 appearing below.

Top Companies	Profiles	Top Companies Posting	Unique Postings
Mercury Marine	910	SSM Health Care	1,540
SSM Health Care	766	Brunswick	150
Alliance Laundry Systems	304	Moraine Park Technical College	137
Spectrum	276	Advocate Aurora Health	120
Moraine Park Technical College	261	Flex-Staff	116
State of Wisconsin	258	Alliance Laundry System	89
Fond Du Lac School District	254	Festival Foods	78
Marian University Of Fond Du L	251	J F Ahern Company	68
Oshkosh Corporation	205	Society Insurance	68
Quad	196	Grande Cheese Co Limited	60



#### **Business Size**

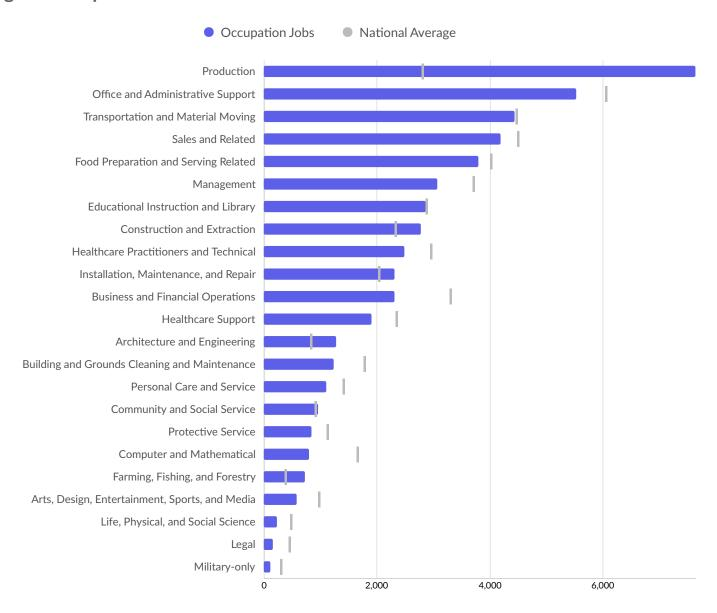


<sup>\*</sup>Business Data by DatabaseUSA.com is third-party data provided by Lightcast to its customers as a convenience, and Lightcast does not endorse or warrant its accuracy or consistency with other published Lightcast data. In most cases, the Business Count will not match total companies with profiles on the summary tab.



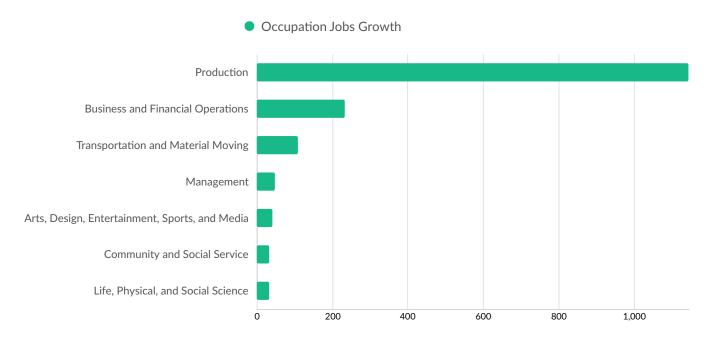
### Workforce Characteristics

### **Largest Occupations**





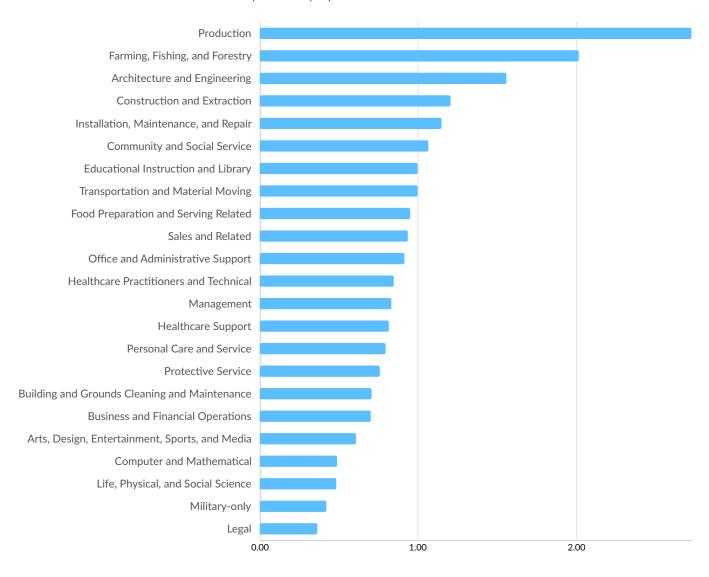
### **Top Growing Occupations**





### **Top Occupation Employment Concentration**

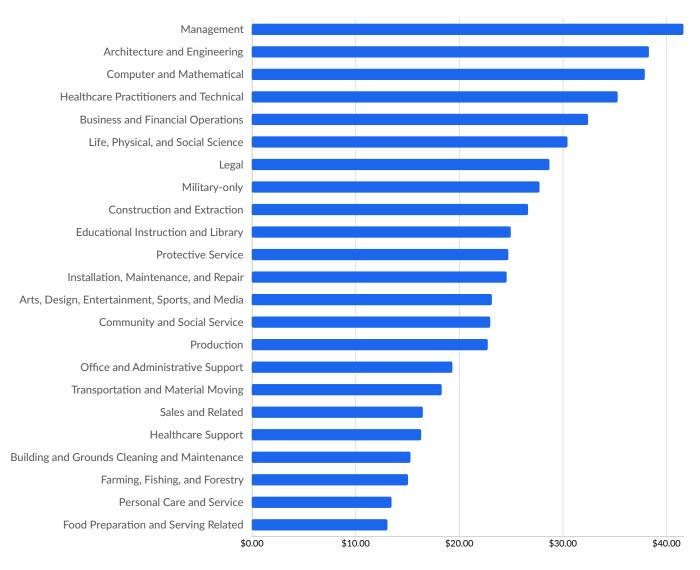
Occupation Employment Concentration





### **Top Occupation Earnings**

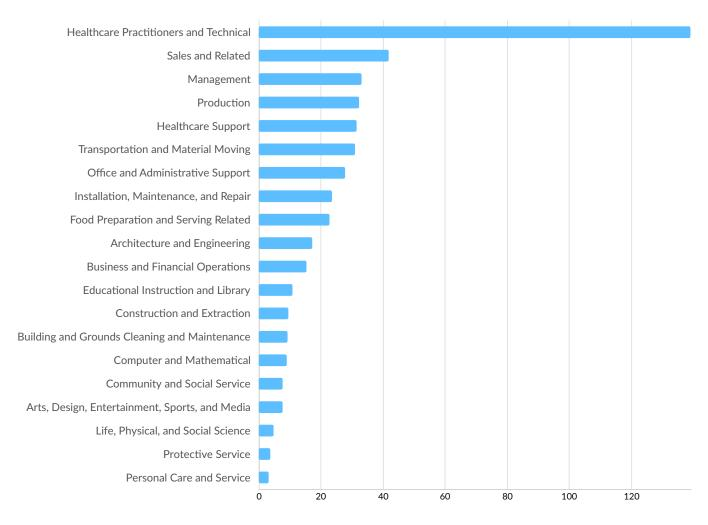






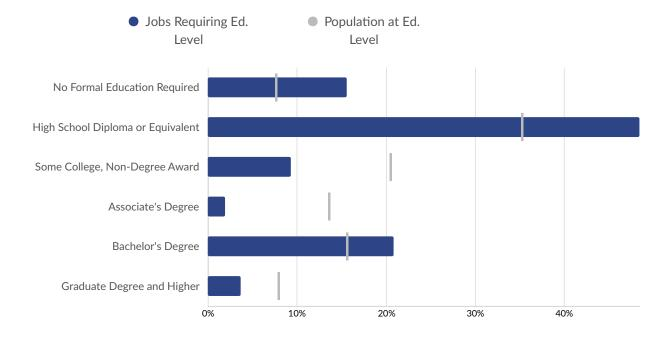
### **Top Posted Occupations**







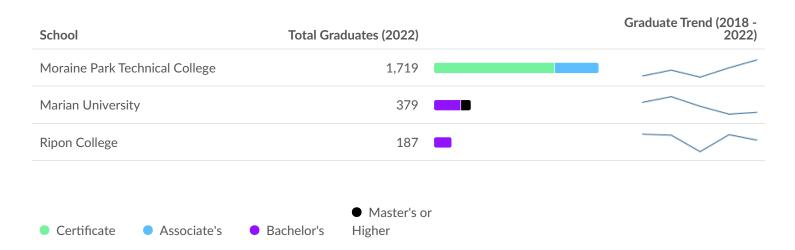
### Underemployment





## **Educational Pipeline**

In 2022, there were 2,285 graduates in Fond du Lac County, WI. This pipeline has grown by 18% over the last 5 years. The highest share of these graduates come from "Nursing Assistant/Aide and Patient Care Assistant/Aide" (Certificate), "Registered Nursing/Registered Nurse" (Associate's), and "Accounting Technology/Technician and Bookkeeping" (Certificate).





### **In-Demand Skills**

